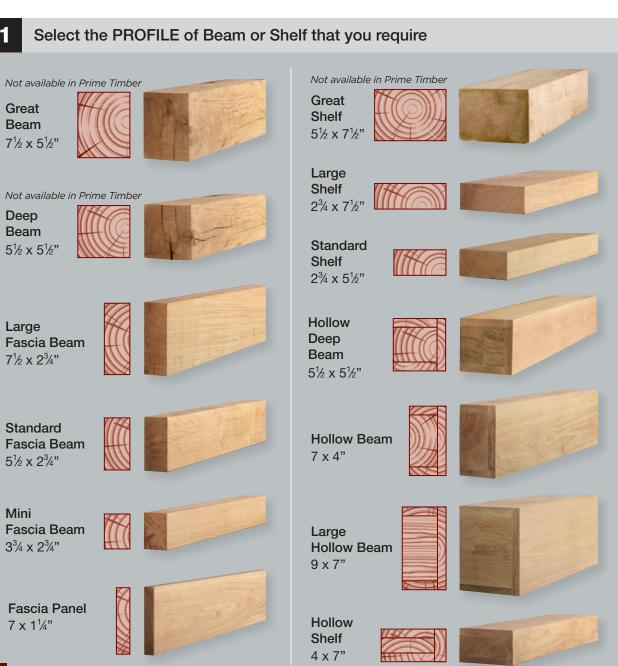
Focus Fireplaces



Beams, Shelves and Surrounds for Stoves



Focus Fireplaces offer an incredible choice of authentic **beams** and **shelves** to complement your stove. This information will help you select from the many options available.



Choose the LENGTH you would like – 42", 48" and 54" are standards, but Beams and Shelves can be supplied at *any* length



+ CORBELS can be added either to your Beam... $10/2^{"}$

...or Shelf

2



Make your choice of SURFACE TEXTURE and AGEING

Round Edge

Round edges Smooth surface

Rustic

Nibbled edges Smooth surface

Dressed

Heavily contoured Smooth surface

Aged

Distressed edges Textured surface

Extremely Aged

Distressed edges and faces Textured surface

Ancient

Looks very old



Note: All beams (except Prime) feature knots, splits and shakes.

Prime

Prime timber is Great Beams. Great Shelves



and Deep Beams. It is normally supplied with round edges.

Choose your COLOUR











Medium/Dark Oak



Ebony on Oak



Silvered Oak



Warm Antique



Standard Pine



Antique Pine

5 You can CUSTOMISE your Beam at no extra cost



FIXING SYSTEMS for Deep Beams and Shelves



The Easy-fix system is a substantial bracket designed to simplify the fitting of the heavier beams and shelves. It comes supplied with plugs and screws. Once fitted to the wall, the beam is secured on the bracket with discreet fastenings underneath, this allows easy release for redecorating.



If the Easy-fix system is not specified: we supply three M10 x 300mm threaded metal bars that screw into pre-drilled holes in the back of the beam. The wall should then be drilled with 12mm holes to accept these bars. You will need to provide your own additional adhesives.

FIXING SYSTEMS for Fascia Beams and Panels

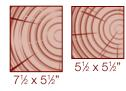


6

Hollow Beams and Fascia Panels are supplied with two metal plate keyholes inserted in the back. These come complete with plugs and screws.

Alternatively there is an Easy-fix system designed for Hollow Beams and Fascia Beams. (This is more convenient but not essential).

> We recommend the additional use of grab adhesive.



Great Beam and Deep Beam

Great Beams and Deep Beams are cut from the heart of the oak log and therefore reveal lots of character including knots, splits and shakes. Every beam is unique. Skilful workmanship further enhances the beam with progressive levels of ageing (Rustic, Dressed, Aged and Extremely Aged). Each beam is then beautifully finished with your choice of colour. Please Note: Great Beams and Deep Beams are made from Air-dried Oak and are not available in Prime Oak or Pine.

Not available in Prime Timber



Great Beam Aged Oak in a Medium Finish



Deep Beam Rustic Oak in a Natural Waxed Finish



Dressed Oak in a Natural Waxed Finish



Extremely Aged Oak in a Light/Medium Finish with Sculpting



Deep Beam Aged Oak in a Silvered Finish with Sculpting



Deep Beam Ancient Oak in a Light/Medium Finish



Deep Beam Ancient Oak in a Medium/Dark Finish



Deep Beam with Corbels: Rustic Oak in a Light/Medium Finish



Beamish: Ancient Oak in a Medium/Dark Finish



Both Large and Standard Fascia Beams can be made in all our timber options. This includes Prime, Rustic, Dressed, Aged, Extremely Aged Oak and Pine. All these Beams are produced using Kiln-dried timber which is subject to far less movement.





Large Fascia Beam Prime Oak in a Natural Waxed Finish



Large Fascia Beam Rustic Oak in Light/Medium Finish with Arch



Large Fascia Beam Dressed Oak in a Medium Finish



Large Fascia Beam Aged Oak in a Natural Waxed Finish with Indents



Aged Oak in Warm Antique Finish



Large Fascia Beam Ancient Oak in a Light/Medium Finish



Standard Fascia Beam Round Edge Pine in a Standard Waxed Finish

Standard Essaia Roam

Standard Fascia Beam Rustic Oak in a Silvered Finish



Standard Fascia Beam Aged Oak in a Light/Medium Finish with Pegs



Standard Fascia Beam Extremely Aged Oak in a Medium/Dark Finish



Standard Fascia Beam Aged Oak in Warm Antique Finish



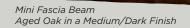
Mini Fascia Beams, Fascia Panels and Floating Shelves can be made in all our timber options. This includes Prime, Rustic, Dressed, Aged, Extremely Aged Oak and Pine. All these Beams are produced using Kiln-dried timber which is subject to far less movement.



Mini Fascia Beam








Fascia Panel



Ċ.





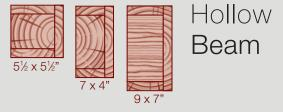
Fascia Panel Prime Oak in a Light/Medium Finish



Fascia Panel Rustic Oak in an Ebony Finish



Hollow Deep Beam: Prime Oak in a Natural Waxed Finish with Lights



Hollow Beams are fabricated to give the appearance of a Solid Beam. Their lighter construction is ideal where weight is an issue. They can be made to any size. Hollow Beams are not available as Dressed or Extremely Aged.



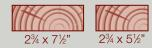
Hollow Deep Beam Prime Oak in a Natural Waxed Finish



Hollow Beam Aged Oak in a Light/Medium Finish



Large Hollow Beam Prime Oak in a Natural Waxed Finish



Large and Standard Shelves







Aged Oak in a Light/Medium Finish



Standard Shelf Extremely Aged Oak in a Medium/Dark Finish



Aged Pine in an Antique Waxed Finish

All the Floating Shelves above can be combined with a set of Corbels.



Standard Shelf: Rustic Oak in a Medium Finish



Large Shelf with Corbels: Dressed Oak in a Natural Waxed Finish Beam Mirror: Dressed Oak in a Natural Waxed Finish

Easy-fix illustration





Nothing can be easier than an Easy-fix!!

Once the beam is in place, it is easily secured from underneath with a few turns of the Allen Key.



Curved Shelf: Light Oak



Edinburgh Shelf: Rustic Oak in a Light/Medium Finish



Aberdeen Shelf: Antique White Finish

Morpeth Shelf: Light/Medium Oak





Classical Shelf: Waxed Oak



Traditional Shelf: Waxed Oak

Standard Shelf with Corbels: Rustic Oak in a Medium Finish





Long Corbel Shelf: Antique White Finish



Vyner Shelf: Light/Medium Oak



Canterbury Shelf: Waxed Oak

Plain Corbel Shelf: Antique Waxed Pine





Matlock Shelf and Matlock Mirror: Light Oak with Walnut Detail

Winchester Shelf: Standard Waxed Pine



Beautiful **Steel Beam** Covers

Create a superb ambience in your room with our authentic timber beams.

They are ideal where a steel beam needs to be covered as they can be made to almost any length and dimension and finished to match your fireplace.

Wall and ceiling spars and dado rails further enhance the overall effect.

The room set features a Beam Cover and Spars in Rustic Oak in a Light/Medium Finish with a Beamish Surround, Beamish Mirror and a Hollow Beam Side Table to match.





Steel Beam Cover: Aged Oak in a Silvered Finish



Steel Beam Cover: Prime Oak in a Natural Waxed Finish



- A. Steel Beam Cover and Spars: Rustic Oak in a Light/Medium Finish
- B. Beamish Surround: Rustic Oak in a Light/Medium Finish
- C. Beamish Mirror: Rustic Oak in a Light/Medium Finish
- D. Hollow Beam Side Table: Rustic Oak in a Light/Medium Finish
- E. Metal and Wood Log Store
- F. Justine Bookcase: Waxed Oak



Surrounds for Stoves

Gatsby

The Gatsby surround is produced from solid air-dried European Oak, cut from the heart of the log and features natural knots, splits and shakes.



The Gatsby is supplied in three pieces. Metal keyhole plates are inserted in the backs of the legs and mantel.

	METRIC	IMPERIAL
Mantel	1371	54
Mantel Depth	140	51⁄2
Surround Height	1104	43½
Opening Height	915	36
Opening Width	915	36
Width at Base	1270	50
Rebate	0	0

Please Note: All the surrounds in this brochure can be made TALLER to suit individual stove clearance requirements.

Special sizes?

No Problem! Most of the surrounds in this brochure can be made to measure.



- A. Gatsby Surround: Aged Oak in a Medium Finish
- B. Steel Beam Cover in a Medium Finish
- C. Spars and Corbels in a Medium Finish
- D. Bookcase: Aged Oak in a Medium/Dark Finish
- E. Coffee Table: Aged Oak in a Medium Finish
- F. TV Unit with Log Store: Rustic Oak in a Light/Medium Finish

Surrounds for Stoves

Beamish





Beamish: Aged Oak in a Medium Finish Beamish Mirror: Aged Oak in a Medium Finish

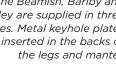
Beamish: Rustic Oak in a Light/Medium Finish

Special sizes? No Problem! Most of the surrounds in this brochure can be made to measure.



The dimensions of the Barlby and Beamish are almost the same, however the Barlby has shallower legs which gives slightly more overhang on the mantel.

	METRIC	IMPERIAL
Mantel	1295	51
Mantel Depth	140	51/2
Surround Height	1054	411/2
Opening Height	915	36
Opening Width	915	36
Width at Base	1193	47
Rebate	0	0
SIZES (MM)	WIDTH	HEIGHT
Beamish Mirror	1168	730



The Beamish, Barlby and Bentley are supplied in three pieces. Metal keyhole plates are inserted in the backs of the legs and mantel.

Ð

Barlby

Barlby: Rustic Oak in a Light/Medium Finish

570

490

Log Holder



Bentley



Bentley: Extremely Aged Oak in a Medium Finish

	METRIC	IMPERIAL
Mantel	1320	52
Mantel Depth	70	2 ³ / ₄
Surround Height	1105	431/2
Opening Height	915	36
Opening Width	915	36
Width at Base	1270	50
Rebate	0	0



Sutton with matching Mirror and Hollow Beam Side Table Aged Oak in a Medium/Dark Finish

14

The designs on pages 14 and 15 are supplied as one-piece surrounds.

	METRIC	IMPERIAL
Mantel	1220	48
Mantel Depth	135	5 ³ /8
Surround Height	1080	421/2
Opening Height	889	35
Opening Width	889	35
Width at Base	1220	48
Rebate	0	0



Woodstock with matching Beam Mirror Aged Oak in a Light/Medium Finish

Woodstock

	METRIC	IMPERIAL
Mantel	1270	50
Mantel Depth	190	7 ½
Surround Height	1124	441/4
Opening Height	889	35
Opening Width	889	35
Width at Base	1181	461/2
Rebate	0	0

Woodfield

Woodfield: Aged Oak in a Medium/Dark Finish



Surrounds for Stoves

METRIC	IMPERIAL
1320	52
127	5
1085	423/4
915	36
915	36
1168	46
0	0
	1320 127 1085 915 915 1168

Barkston



Barkston: Extremely Aged Oak in a Light/Medium Finish



Chelmsford: Rustic Oak in a Light-Light/Medium Finish

The Chelmsford and Chatham are substantial surrounds produced from four pieces of Kiln-dried Oak. These designs can easily be made to your specific dimensions.

	METRIC	IMPERIAL
Mantel	1370	54
Mantel Depth	160	61⁄4
Surround Height	1162	45¾
Opening Height	915	36
Opening Width	915	36
Width at Base	1270	50
Rebate	0	0

Chatham



Cropton





Cropton: Rich Oak

	METRIC	IMPERIAL
Mantel	1422	56
Mantel Depth	228	9
Surround Height	1187	46¾
Opening Height	915	36
Opening Width	915	36
Width at Base	1257	491/2
Rebate	28	11/8
Removable To	76	3



Mantel	1397	55
Mantel Depth	216	81⁄2
Surround Height	1149	45¼
Opening Height	915	36
Opening Width	915	36
Width at Base	1257	49½
Rebate	28	11/8
Removable To	76	3

Kexby



Sphere





Rosedale

	METRIC	IMPERIAL
Mantel	1422	56
Mantel Depth	190	71/2
Surround Height	1066	42
Opening Height	997	39¼
Opening Width	889	35
Width at Base	1220	48
Rebate	28	11/8
Removable To	76	3

Fascia Plates

An ideal way to complement a surround and to stylishly finish the front edge of a stove chamber.

The plates are available in three different designs as illustrated and are ideally suited to a 36" x 36" fire surround opening.

However, with an overall plate size of 40" by 40" (1017mm x 1017mm) and a frieze size of 33" (838mm) high x 30" (726mm) wide, a large number of options are possible.

The plate opening is 32" (812mm) high and 28" (712mm) wide.

Surrounds for Stoves



Gainsborough: Brushed Oak in a Golden Finish

Gainsborough

	METRIC	IMPERIAL
Mantel	1397	55
Mantel Depth	197	7 ³ / ₄
Surround Height	1150	451/4
Opening Height	915	36
Opening Width	915	36
Width at Base	1258	491/2
Rebate	28	11/8
Removable To	76	3



Leicester: Soft Cream Finish

Leicester

	METRIC	IMPERIAL
Mantel	1270	50
Mantel Depth	110	41⁄4
Surround Height	1130	441/2
Opening Height	915	36
Opening Width	889	35
Width at Base	1182	461/2
Rebate	0	0

Two attractive surrounds that can be made to match the size of your fireplace opening.

Special sizes? No Problem!

Painted Surrounds for Stoves

	METRIC	IMPERIAL
Mantel	1320	52
Mantel Depth	127	5
Surround Height	1150	45¾
Opening Height	915	36
Opening Width	889	35
Width at Base	1220	48
Rebate	0	0

Lichfield

Lichfield: Antique White Finish



Complete the look with Furniture to match your Beam



1. TV Unit with Log Store: Rustic Oak in a Light/Medium Finish



4. Log Holder: Oak in a Waxed Finish



2. Coffee Table: Aged Oak in a Medium Finish



5. Log Box: Oak in a Light/Medium Finish



7. Bookcase: Aged Oak in a Medium/Dark Finish

What could be more ideal than choosing some occasional furniture that matches your fireplace or beam?

All the pieces can be made to your individual requirements.

	WIDTH	DEPTH	HEIGHT
1.	1220	355	610
2.	1000	500	450
3.	970	470	450
4.	570	360	490
5.	400	350	360
6.	495	495	450
7.	810	305	1225
8.	1220	610	455
9.	600	540	455



9. Hollow Beam Side Table: Rustic Oak in a Medium Finish



3. TV Unit: Prime Oak in a Natural Waxed Finish



6. Side Table: Aged Oak in a Medium Finish



8. Solid Beam Coffee Table: Aged Oak in a Medium/Dark Finish (very heavy)



Dimensions, Timber and Finishes

	Dimensions (Imperial in Black, Metric in Red)			Timber and Finishes								
Beams	Length	Front Size	Top Size	Prime Oak	Rustic Oak & Round Edge	Dressed Oak	Aged Oak	Extremely Aged Oak	Ancient Oak	Waxed Pine	Aged Pine	Painted
Great Beam	Any length up to 3m	7½ 190	5½ 140		•	•	•	•	•			
Deep Beam	Any length up to <mark>3m</mark>	5½ 140	51/2 140		•	•	•	•	•			
Large Fascia Beam	Any length up to <mark>3m</mark>	7 ½ 190	2 ³ / ₄ 70	•	•	•	•	•	•	•	•	
Standard Fascia Beam	Any length up to <mark>3m</mark>	5½ 140	2¾ 70	•	•	•	•	•	•	•	•	
Mini Fascia Beam	Any length up to <mark>3m</mark>	3¾ 95	2¾ 70	•	•	•	•	•	•	•	•	
Hollow Deep Beam	Any length up to <mark>3m</mark>	51/2 140	5½ 140	•	•		•			•	•	
Hollow Beam	Any length up to <mark>3m</mark>	7 178	4 102	•	•		•			•	•	
Large Hollow Beam	Any length up to <mark>3m</mark>	9 228	7 178	•	•		•			•	•	
Fascia Panel	Any length up to <mark>3m</mark>	7 178	11⁄4 30	•	•	•	•			•	•	
Beams with Corbels	Mantel Size	Overall Height	Width between Corbels									
Great Beam with Corbels	Any length up to <mark>3m</mark>	18 457	Adjustable		•	•	•	•	•			
Deep Beam with Corbels	Any length up to 3m	16 406	Adjustable		•	•	•	•	•			
Std Fascia Beam with Corbels	Any length up to 3m	16 406	Adjustable	•	•	•	•	•		•	•	
Floating Shelves	Length	Front Size	Top Size									
Great Shelf	Any length up to <mark>3m</mark>	5½ 140	7 ½ 190		•	•	•	•	•			
Large Shelf	Any length up to 3m	2 ³ ⁄ ₄ 70	7½ 190	•	•	•	•	•		•	•	
Standard Shelf	Any length up to <mark>3m</mark>	2¾ 70	5½ 140	•	•	•	•	•		•	•	
Hollow Shelf	Any length up to 3m	4 102	7 178	•	•		•			•	•	
Shelves	Mantel Size	Overall Height	Width between Corbels									
Curved Shelf	48 x 8 ¹ ⁄ ₄ 1220 x 210	95% 244	34 863	•						•		•
Edinburgh Shelf	52 x 5½ 1320 x 140		Not Applicable		•		•	•				
Aberdeen Shelf	52 x 5½ 1320 x 140		Not Applicable	•								•
Morpeth Shelf	48 x 3½ 1220 x 89	41⁄4 108	Not Applicable	•								•
Classical Shelf	54 x 7½ 1370 x 190	11 ³ ⁄ ₄ 298	39 990	•						•		
Traditional Shelf	54 x 7½ 1370 x 190	9 % 250	39 990	•						•		
Shelf with Corbels	Any length up to <mark>3m</mark>	131⁄4 336	Adjustable		•	•	•	•		•	•	
Long Corbel Shelf	51 x 7 1295 x 178	14 355	36 915	•						•		•
Vyner Shelf	54 x 7 1370 x 178	9 ¹ / ₂ 240	36 915	•						•		•
Canterbury Shelf	47¼ x 5½ 1200 x 140	31/2 89	Not Applicable	•								•
Plain Corbel Shelf	51 x 7 1295 x 178	11 280	38 965	•						•		•
Matlock Shelf	47 x 7 1193 x 178	8¾ 222	Not Applicable	•								
Winchester Shelf	54 x 7½ 1370 x 190	12¾ 324	36 915	•	•		•	•		•	•	
Accessories	Height	Width										
Matlock Mirror	28 711	38 965	Not Applicable	•								
Beam mirror	31½ 800	41½ 1053	Not Applicable	•	•		•	•		•	•	
Beamish Mirror	28¾ 730	46 1168	Not Applicable		•	•	•			•	•	

Great Beams and Deep Beams in 'Rustic', 'Dressed', 'Aged', 'Extremely Aged' and 'Ancient' textures are produced from solid, air-dried European Oak; cut from the heart of the log. They feature natural knots, splits and shakes.

Fascia Beams and Panels and Shelves are produced from kiln-dried European Oak and also may feature some natural knots, splits and shakes.

Hollow Beams and Shelves and also Steel Beam Covers are fabricated from 21mm kiln-dried oak. Thus they can be made to any size and are much lighter in weight than a corresponding solid beam. Other beams, surrounds and shelves in the brochure are manufactured from first quality kiln-dried timber.

Timber being a natural product, is subject to a degree of movement under extreme conditions. Whilst we would expect very few problems we cannot guarantee its performance. Painted shelves and surrounds are manufactured from high quality MDF.

We offer a made-to-measure service on most of the products within this brochure. Beams can be cut to any length up to 3 metres.

These products are continually updated and improved. We reserve the right to alter designs, dimensions and specifications of product without notice.

All sizes are approximate. Brochure colours may vary from the actual product due to printing processes and the variations in finishing.



Focus Fireplaces Limited Unit 27, The Bull Commercial Centre, Stockton-on-Forest, York YO32 9LE. Tel: 01904 400109, 01904 400545 Fax: 01904 400521 email: focus.fireplaces@btinternet.com www.focusfireplaces.co.uk