







Charlton & Jenrick

Best of British fires, fireplaces & stoves



Welcome to the new Charlton & Jenrick range of contemporary and traditional fireplaces. As a leading UK manufacturer and supplier we take great pride in the design and manufacture of our fireplaces, fires and wood burning stoves. The end result is a stunning range of fireplaces that work, as designed, in harmony with a wide choice of fires and multi-fuel stoves.

All the fireplaces in this brochure are designed and manufactured with quality in mind using the best available Limestone. We believe to fully understand these designs and finishes you need to see the products in the flesh. We always recommend that you visit a Charlton & Jenrick authorised showroom to see the fireplaces in their true glory.

Charlton & Jenrick

Best of British fires, fireplaces & stoves









Made to Measure and Alterations

Whilst looking through this brochure you will see many styles and designs that offer a wide choice to suit most homes. The sizes of the fireplaces are the most commonly requested but don't worry if the sizes shown don't exactly meet your requirements. We offer a full made to measure special service for any of our fireplaces featured in this brochure, we can also easily make small modifications like hearth sizes so they fit with the current cut of your carpet or flooring.

For more details on this service please speak to your local Fireplace Showroom who will be happy to help. Please note minor alterations may take up to a week longer to deliver and special sizes will need to be manufactured so please allow 8-10 weeks for these.

As well as the specials we offer we also have a range of Black Granite Back Panels & Hearths and a choice of Slate Effect stone chambers for inglenooks and stove installations.



Mering a choice

WITH TWO WORLD CLASS QUALITY LIMESTONES

In this brochure you will find some of the countries best selling fireplace designs along with some new classics. We offer two materials; Portuguese Limestone and Premium Portuguese Limestone. A description of these materials can be found below:



Portuguese Limestone

Portuguese quarries produce the third largest volume of natural stone for export in Europe.

Portugal has a worldwide reputation for consistently producing high quality material using refined extraction methods and state of the art technology. Typically it is a light cream coloured material fused over millions of years, it contains skeletal fragments of marine organisms resulting in natural veining and fossils throughout.

Portuguese limestone is usually cut along the grain, creating the distinctive stripes you will see in your fireplace.



Premium Portuguese Limestone

Being a natural material when it is being quarried there are many variations of consistency and the perceived quality.

Our Portuguese Limestone mentioned left is of one of the finest quality limestone that is quarried. The very best 'crème de la crème' material found is reserved for our Premium Portuguese Limestone fireplaces.

As well as choosing the absolute best quality the limestone is also cut along the grain to release its natural beauty. The lines in this limestone can be delicate and light





Every face IS DIFFERENT







Every Limestone fireplace has it's own natural beauty and unique look.

The veins, markings and shade will always vary and never be the same as the surround you have seen in the showroom. During production, each piece is carefully matched to create a totally unique product.


Like the human face, these imperfections are what makes natural stone different from mass produced surrounds and why they appeal to the discerning buyer.





Over 100 million years in the making

Contents





Specifications & Dimensions

Surrounds 36

Made to measure fireplaces 39



An elegant and modern design shown opposite in Portuguese Limestone, featuring a Paragon Focus HE gas fire with brass Cast Arch fascia and coal fuel bed.

MEASUREMENTS:

		Opening Width			Hearth	Rebate
1,370x220	1160	810	837	1,210	1,370x410	80

FINISHES AVAILABLE:















Balmoral

A classic design, distinctive and graceful shown in Portuguese Limestone featuring a 3D Ecoflame $^{\text{TM}}$ electric fire with Square Cast fascia in pewter.

MEASUREMENTS:

		Opening Width			Hearth	Rebate
1,320x215	1,110	900	830	1,220	1,320x378	30/75

FINISHES AVAILABLE:







A classic design, distinctive and graceful shown in Portuguese Limestone featuring a Paragon One gas fire with black Cast Arch fascia.

MEASUREMENTS:

ı			Opening Width			Hearth	Rebate
	1,220×150	1,060	760	760	1,120	1,220x410	35/76

FINISHES AVAILABLE:











An elegant compact fireplace shown in Portuguese Limestone, featuring a 3D Ecoflame™ electric fire with chrome Elite fascia.

MEASUREMENTS:

Shelf	Overall Height	Opening Width	Opening Height	Base Width	Hearth	Rebate
1,120×200	980	627	676	995	1,120x380	70

FINISHES AVAILABLE:









Premium Portuguese Limestone

Being a natural material when it is being quarried there are many variations of consistency and the perceived quality.

Our Portuguese Limestone on the previous pages is of one of the finest quality limestone that is quarried. The very best 'crème de la crème' material found is reserved for our Premium Portuguese Limestone fireplaces.

As well as choosing the absolute best quality the limestone is also cut across the grain for a more uniform effect. The lines in this limestone can be delicate and light.





Made to Measure and Alterations

Whilst looking through this brochure you will see many styles and designs that offer a wide choice to suit most homes. The sizes of the fireplaces are the most commonly requested but don't worry if the sizes shown don't exactly meet your requirements. We offer a full made to measure special service for any of our fireplaces featured in this brochure, we can also easily make small modifications like hearth sizes so they fit with the current cut of your carpet or flooring.

For more details on this service please speak to your local Fireplace Showroom who will be happy to help. Please note minor alterations may take up to a week longer to deliver and special sizes will need to be manufactured so please allow 8-10 weeks for these.

As well as the specials we offer we also have a range of Black Granite Back Panels & Hearths and a choice of Slate Effect stone chambers for inglenooks and stove installations.





An elegant and modern design now available in Premium Portuguese Limestone, featuring a Paragon 2000 Plus gas fire with Satin Elite Fascia.

MEASUREMENTS:

Shelf	Overall Height	Opening Width	Opening Height	Base Width	Hearth	Rebate
1,370×220	1,160	810	837	1,210	1,370x410	80

FINISHES AVAILABLE:









Balmoral

A classic design, distinctive and graceful shown opposite in Premium Portuguese Limestone featuring a Paragon Core BF gas fire with Chrome Elite Fascia.

MEASUREMENTS:

			Opening Height		Hearth	Rebate
1,320x215	1,110	900	830	1,220	1,320x378	30/75

FINISHES AVAILABLE:







Berrington

The newly launched Berrington surround with chamber brings with it a modern interpretation of some of the most popular fireplaces over the last decade. Shown opposite in Premium Portuguese limestone featuring the Fireline FP Electric stove.

MEASUREMENTS:

		Opening Width			Hearth	Rebate
1,370 x 195	1,215	750	835	1,270	1,370 x 380	80

FINISHES AVAILABLE:










The Beckford model in Premium Portuguese Limestone shown with the Paragon 2000 Low Lintel gas fire with a chrome trim and Bayswater fret.

MEASUREMENTS:

Shelf	Overall Height	Opening Width	Opening Height	Base Width	Hearth	Rebate
1,220×150	1,060	760	760	1,120	1,220x410	35/76

FINISHES AVAILABLE:










Camellia

The Camellia is an elegant modern surround shown here in Premium Portuguese Limestone featuring a Paragon One gas fire with Satin Elite fascia.

MEASUREMENTS:

		Opening Width			Hearth	Rebate
1,284×178	1,120	798	744/805	1,248	1,320x383	80

FINISHES AVAILABLE:









Cotswold Arch

A beautifully carved fireplace shown opposite in Portuguese Limestone, featuring a Paragon Core BF gas fire with Black Cast Arch Fascia

MEASUREMENTS:

Shelf	Overall Height	Opening Width	Opening Height	Base Width	Hearth	Rebate
1,345x200	1,064	750	740/790	1,210	1,345x380	50/76

FINISHES AVAILABLE:

Premium Portuguese Limestone

















An elegant compact fireplace shown in Premium Portuguese Limestone, featuring a Paragon 2000 Extra gas fire with Elite Satin Fascia

MEASUREMENTS:

Shelf	Overall Height	Opening Width	Opening Height	Base Width	Hearth	Rebate
1,120x225	980	627	676	995	1,120x380	70

FINISHES AVAILABLE:

Premium Portuguese Limestone







A contemporary fireplace shown opposite in Premium Portuguese Limestone, featuring a Paragon Focus HE Slimline gas fire with a Brass Trim & Gate fret.


MEASUREMENTS:

		Opening Width	Opening Height		Hearth	Rebate
1,220×200	1,005	620	665	1,110	1,220x380	70

FINISHES AVAILABLE:

Premium	
Portuguese	Limestone











An elegant fireplace shown opposite in Premium Portuguese Limestone with a rustic slate chamber and a Woodtec 5 Extra Wide wood-burning stove.

MEASUREMENTS:

	Overall Opening Height Width				Hearth	Rebate
1,475x200	1,140	905	910	1,345	N/A	85

FINISHES AVAILABLE:













A striking fireplace shown in Premium Portuguese Limestone with a gray slate chamber and Paragon Edge BF gas stove.

MEASUREMENTS:

Shelf	Overall Height	Opening Width	Opening Height	Base Width	Hearth	Rebate	
1,375x245	1,070	800	760	1,240	1,375x410	80	

FINISHES AVAILABLE:



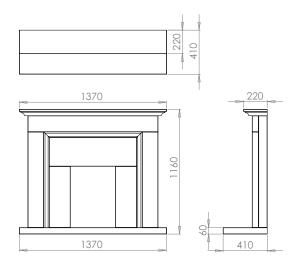


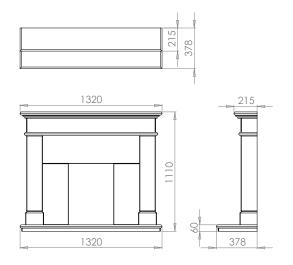


Specifications

Aylesbury

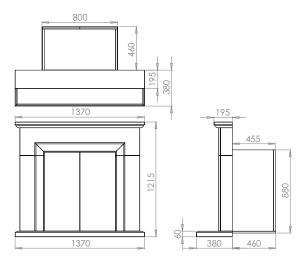
Balmoral

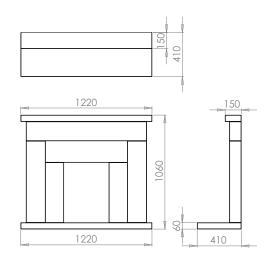




Berrington

Beckford



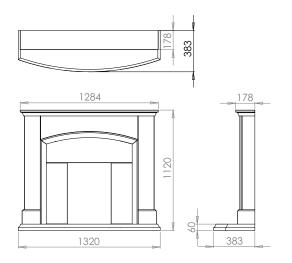


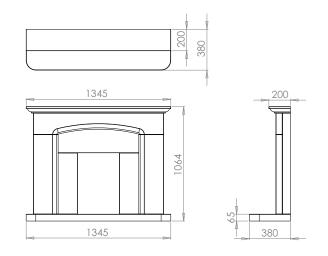




Specifications

Camellia Cotswold





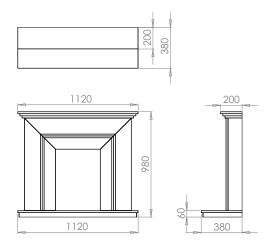
all measurements are mm Dimensions

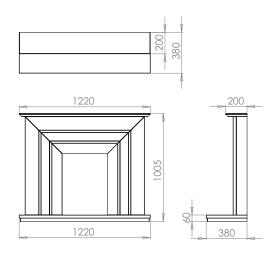
Model	Page	Shelf	Overall Height	Opening Width	Opening Height	Base Width	Hearth	Rebate
Aylesbury	6 & 16	1,370 x 220	1,160	810	837	1,210	1,370 x 410	80
Balmoral	8 & 18	1,320 x 215	1,110	900	830	1,220	1,320 x 378	30/75
Berrington	20	1,370 x 195	1,215	750	835	1,270	1,370 x 380	80
Beckford	10 & 22	1,220 x 150	1,060	760	760	1,120	1,220 x 410	35/80
Camellia	24	1,284 x 178	1,120	798	744/805	1,248	1,320 x 383	80
Cotswold Arch	26	1,345 x 200	1,064	750	740/790	1,210	1,345 x 380	50/76
Katia	12 & 28	1,120 x 200	980	627	676	995	1,120 x 380	70
Mafra	32	1,475 x 200	1,140	905	910	1,345	1,475 x 380	85
Seville	30	1,220 x 200	1,005	610	665	1,110	1,220 x 380	70
Stokesay	34	1,375 x 245	1,070	800	760	1,240	1,375 x 410	80

Please note: Charlton and Jenrick Ltd fires' policy is one of constant development and improvement. Charlton and Jenrick Ltd therefore reserves the right to revise the specification and design of its fires without formal notice. This leaflet is presented as a guide to aid in your decision and does not replace the need for technical assessment by your dealer. Whilst the utmost care is taken in the preparation of this leaflet, it is not intended to replace the installation manual which provides more detailed information. Photography is for illustration purposes only and does not replace the need to see the surround in a showroom. We accept no liability for any loss or damage arising either directly or indirectly from the use of this leaflet. All designs in this brochure are design or copyright registered. Charlton and Jenrick Ltd, without exception, will take action against any infringements of their designs.

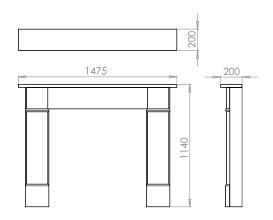
Specifications

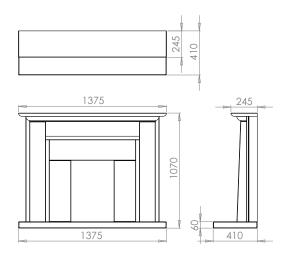
Katia Seville





Mafra Stokesay









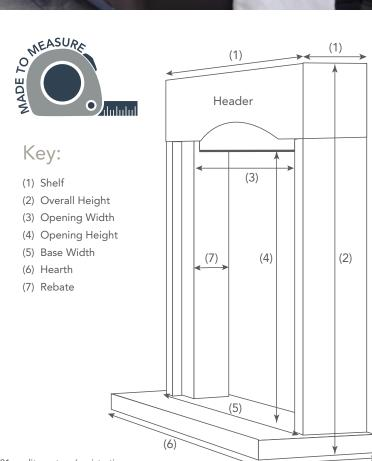
Made to measure and alterations



We offer a full made to measure special service for any of our fireplaces featured in this brochure, we can also easily make small modifications like hearth sizes so they fit with the current cut of your carpet or flooring.

For more details on this service please speak to your local Fireplace Showroom who will be happy to help. Please note minor alterations may take up to a week longer to deliver and special sizes will need to be manufactured so please allow 8-10 weeks for these.

As well as the specials we offer we also have a range of Black Granite Back Panels & Hearths and a choice of Slate Effect & Rustic Slate chambers for inglenooks and stove installations.





All Charlton and Jenrick Ltd fires are manufactured under a BS EN ISO 9001 quality system (registration number 5195), which covers all areas of product design, development, manufacture and service.

These appliances conform with the requirements of the amended EEC directive no 89/336/EEC relating to electromagnetic compatibility (EMC) and are independently tested and certified to conform with relevant parts of EN60335.

Please note: Charlton and Jenrick Ltd fires' policy is one of constant development and improvement. Charlton and Jenrick Ltd therefore reserves the right to revise the specification and design of its fires without formal notice. This leaflet is presented as a guide to aid in your decision and does not replace the need for technical assessment by your dealer. Whilst the utmost care is taken in the preparation of this leaflet, it is not intended to replace the installation manual which provides more detailed information. Photography is for illustration purposes only and does not replace the need to see the surround in a showroom. We accept no liability for any loss or damage arising either directly or indirectly from the use of this leaflet. All designs in this brochure are design or copyright registered. Charlton and Jenrick Ltd, without exception, will take action against any infringements of their designs.

Fireplace



Charlton & Jenrick

Best of British fires, fireplaces & stoves



Charlton & Jenrick Ltd, Unit D, Stafford Park 2, Telford, Shropshire TF3 3AR Tel: 0845 519 5991 Fax: 0845 519 5992 e-mail: sales@charltonandjenrick.co.uk

www.charltonandjenrick.co.uk







